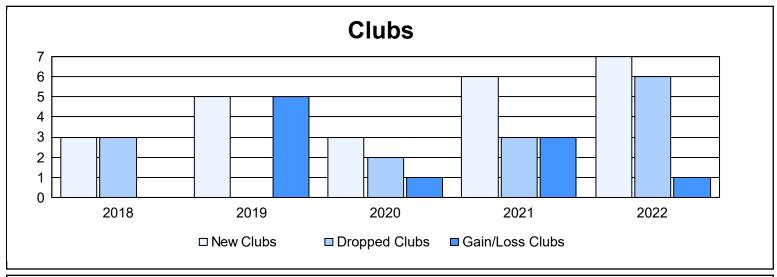
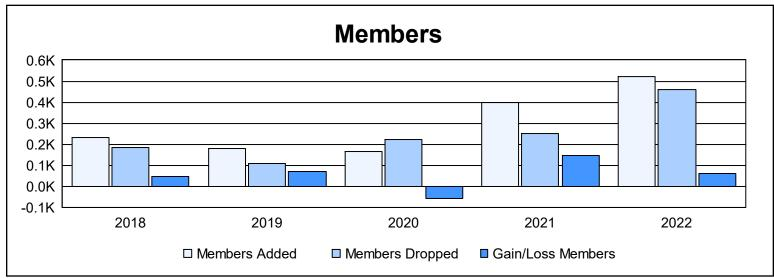
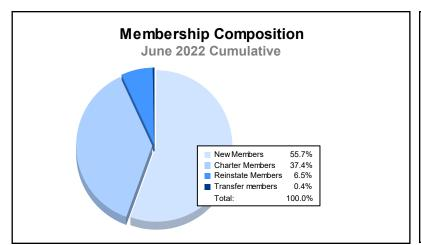
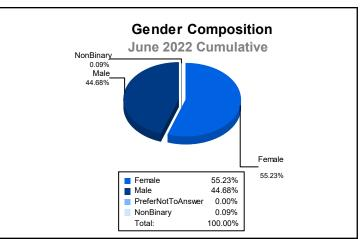
District 414 As of June 2022 Cumulative

| Year | New Clubs | Dropped Clubs | Gain/ Loss Clubs | New Members | Charter Members | Reinstate Members | Transfer Members | Total Member Added | Total Members Dropped | Gain/ Loss Members |
|-----------|--------------|------------------|------------------------|----------------|--------------------|----------------------|---------------------|--------------------------|-----------------------------|--------------------------|
| 2017-2018 | 3 | 3 | 0 | 133 | 87 | 8 | 2 | 230 | 183 | 47 |
| 2018-2019 | 5 | 0 | 5 | 70 | 104 | 4 | 0 | 178 | 110 | 68 |
| 2019-2020 | 3 | 2 | 1 | 86 | 69 | 11 | 1 | 167 | 223 | -56 |
| 2020-2021 | 6 | 3 | 3 | 246 | 149 | 2 | 2 | 399 | 251 | 148 |
| 2021-2022 | 7 | 6 | 1 | 290 | 195 | 34 | 2 | 521 | 459 | 62 |
| Average | 5 | 3 | 2 | 165 | 121 | 12 | 1 | 299 | 245 | 54 |









MBR0065 Page 2 of 2 6/8/2023 7:57:00AM